

Morwell Park P S

School Community Newsletter

76-82 Vary St, MORWELL. 3840 Ph. 5134 1793,

email - morwell.park.ps@education.vic.gov.au www.morwellparkps.vic.edu.au

Like us on Facebook

Morwell Park Primary School Official

2nd June, 2022

IMPORTANT DATES	
Friday, 3rd June	DOJO Reward Inflatable World excursion for children participating.
Friday, 3rd June	Issue 4 ONLINE Book club orders due.
Tuesday, 7th June	School Photos — ONLINE orders only.
Tuesday, 7th June	COVID and FLU vaccination clinic. 3.15-5.15, see last page for info.
Thursday, 9th June	School Council meeting in the staffroom.
Friday, 10th June	Bessie Frood Netball tournament.
Monday, 13th June	Queen's Birthday Holiday. NO SCHOOL.
Wednesday, 15th June	Division Football Competition for children participating.
Friday, 17th June	DOJO Reward Healesville excursion for children participating.
Thursday, 23rd June	NAIDOC whole school rotations.
Friday, 24th June	Last day of Term two, children dismissed 1pm
Monday, 11th July	First day of Term three.

Principals Report

School Photos

A reminder that school photos will be taken next Tuesday. Children are required to be in full school uniform for the photographs. All photos must be ordered online.

Vaccination Clinic

Interconnect Healthcare is operating a vaccination clinic here at school on June 7th. It will be open between 3.15 - 5.15 pm and operate from the school gym. All members of the community can arrange to have FLU or COVID vaccines (free of charge). **BOOKINGS ARE ESSENTIAL**, please see enclosed flyer for details.

School Medication

With the onset of the cold and wet weather we are seeing a number of children coming to school with medication. It is a legal requirement that parents/guardians deliver medication to the office and ensure they complete the necessary paperwork (available at the office). Staff are not permitted to administer medication to your child without the original medication label and a completed consent form.

Head Lice

Head Lice are common in school-aged children and are the most adaptable of creatures, they have survived living solely on humans for 10,000 years. You may be reassured to know that they are commonly found in places other than Morwell Park Primary School, especially given our school isn't 10,000 years old we can't claim them as our own!!!

Some reasons they have survived for so long are:

- The six legs of a louse end in a claw, allowing them to grip
 the hair.
- They detect vibration and can hide (conditioner will help this problem).
- Head lice can 'hold' their breath for 20 minutes looking like they are dead.
- The eggs are attached to the hair with a 'glue' like substance. Studies conducted on 45 different products to dissolve the 'glue' showed nothing would dissolve it.

The good news...

We know where they live and we know how to find them. If you follow these steps at least once a week, the control of head lice in your home will be greatly improved.

- Step1 Comb inexpensive hair conditioner on to dry, brushed (detangled) hair, making it difficult for lice to grip the hair or run around;
- Step 2 Wipe the conditioner from the comb onto a paper towel or tissue;
- Step 3 Look on the tissue and on the comb for lice and eggs;
- Step 4 If lice or eggs are found, the child should be treated.

Simone Richardson, Acting Principal

WEEKLY AWARDS





Prep

 $\stackrel{\longleftarrow}{\longrightarrow}$

Gr 1

Gr 2

Gr 3

Gr 4

Gr 5

Gr 6

ARTISTS AWARDS PE AWARDS **MUSIC AWARDS**

SCHOOL VALUE AWARDS.



KIND:




GRITTY:



FOCUSED:

ENVIRONMENTAL:



ATTENDANCE AWARD **Grade**

HEADLICE

Minimising head lice outbreaks

Check weekly, treat quickly and tell the school

Check the heads of everyone in your house using conditioner and combing...

- at least once a week; or
- every two days if someone around you has head lice.

If you find head lice, treat and check for effectiveness. Remember to notify the school.

BANANA & RASPBERRY MUFFINS

Ingredients

2 large bananas 1/4 teaspoon baking soda 1 egg 1 cup SR flour

1 tablespoon cocoa 1 cup frozen raspberries.

l teaspoon vanilla essence 3/4 cup milk 1/3 cup canola oil 1 cup w/meal SR flour 1/4 cup sugar

Method

- 1. Pre-heat oven to 200C.
- 2. In a medium bowl, mash bananas with a fork and mix in vanilla essence.
- Add the baking soda and milk.
- In a separate bowl, lightly beat the eggs and add the oil, then add the banana mixture, stirring well.
- In a large bowl, sift the flours and cocoa together, then add the sugar.
- Make a well in the centre of the flour mix. Slowly add the liquid ingredients and the raspberries, then fold to combine. Be careful not to over stir.
- Pour mixture directly into non-stick muffin trays, or line with paper cases, and bake for 20-25 mins.
- Take muffins out of tray and allow to cool on cake rack.

SCHOOL PHOTOS - Tuesday 7th June 2022

ONLINE ORDERS ONLY - Instructions below.

Family Photos must be ordered by 4.30pm Monday 6th June

ONLINE BOOKING



Your school has decided school photos will only be available to order online this year. Choose your own FREE background



The benefits of being online...

- No need for envelopes to be returned to the school office
- No cash on school grounds or children's bags
- Easy order tracking and record keeping
- 18 different backgrounds to choose from no additional cost

Morwell Park Primary School - 2022

www.leadingimage.com.au



Access Key

F4882W2S

INDIVIDUAL & FAMILY PHOTOS CAN BE ORDERED WITH THE SAME ACCESS KEY

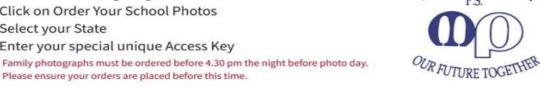
To order your school photos:

- Go to www.leadingimage.com.au
- Click on Order Your School Photos
- Select your State
- Enter your special unique Access Key
- Please ensure your orders are placed before this time.



Books will still

All orders are linked directly to the school for submission to Scholastic. be delivered to your child's classroom if you order by the close date



Book Club LOOP

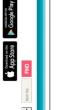
Linked Online Ordering & Payment platform **LOOP** is the Scholastic Book Club

It's easy to order and pay online for your child's Book Club order using your credit card. If your school is not yet in the LOOP, speak with your school's Book Club Organiser.

Head to scholastic.com.au/LOOP

Follow these **easv** steps!

Simply grab your child's Book Club catalogue and either SIGN-IN or REGISTER your account Add your child's first name and last initial (so the school knows who the book is for) then select your SCHOOL and your CHILD'S CLASS ooking for MORE

















hats it. There's no need to return paper order forms or payment receipt details to your school.



■SCHOLASTI



Moe Multicultural Friendship Group

Meet every Friday

Latrobe Community Health Service, Between 10am and 12noon 42-44 Fowler Street, Moe

people from all cultures to come together, relax over a cuppa, meet and make new friends, share There is so much to learn and gain from sharing different cultural experiences. This group invites a laugh, experiences and ideas. Please stay home if you feel unwell.



For more information, please contact Nikki McNeilage on 0498 330 999 or Nicole.mcneilage@lchs.com.au



This activity is supported by the Settlement, Engagement and Transition Support Program at Latrobe Community Health Senkin, which is funded by the Federal Department of Social Senkies.





Latrobe Community Health Service Friday 10 June from 10am - 2pm 42 - 44 Fowler Street, Moe Activity rooms 1-4

For more information

about local courses,

learn about your

to be filled, learn

employers who have jobs ready

meet local

Come along and

your resume done. work rights or get

Please register on Eventbrite and /or RSVP to Nikki 0498 330 999

Free event

Proudly supported by















Vaccination Clinic

THE VICTORIAN GOVERNMENT HAS THIS WEEK MANDATED THAT FLU VACCINATIONS BE MADE AVAILABLE TO ALL VICTORIANS AT NO CHARGE.

INTERCONNECT HEALTHCARE WILL BE AT OUR SCHOOL ON TUESDAY, 7TH
JUNE FROM 3:15PM TO 5:15PM OFFERING FREE FLU VACCINATIONS (IN
ADDITION TO COVID VACCINATIONS) FOR ALL STUDENTS, FAMILIES,
TEACHERS AND MEMBERS OF THE COMMUNITY.



IT'S IMPORTANT TO REGISTER CORRECTLY.
PLEASE FOLLOW THE STEPS BELOW:

To book, visit: https://bit.ly/3wUjBlx or scan the QR code above.

STEP 1 - REGISTER FOR AN ACCOUNT

STEP 2 – VERIFY YOUR ACCOUNT (PLEASE CHECK YOUR JUNK MAIL IF YOU DO NOT RECEIVE THIS EMAIL AFTER 5 MINS)

STEP 3 – CREATE AN ADULT PROFILE (THIS IS YOUR DETAILS) TO GIVE CONSENT

STEP 4 - CREATE YOUR CHILD'S OR DEPENDANT'S PROFILE

STEP 5 - BOOK AN APPOINTMENT

If you have any questions or concerns please do not hesitate to contact Interconnect Healthcare at admin@interconnecthealthcare.com.au anytime.